

# OLC Presents BI Educational Resources



#### Dan Perlman, Chris McCarron, Phil Sudore, Sriram Madabhushi

September 15, 2021



#### **DISCLAIMER**

The information in this presentation is for educational purposes only and is not intended to be a recommendation to purchase or sell any of the stocks, mutual funds, or other securities that may be referenced. Investors should conduct their own review and analysis of any company of interest before making an investment decision.

Securities discussed may be held by the instructors in their own personal portfolios or in those of their clients. BI presenters and volunteers are held to a strict code of conduct that precludes benefitting from educational presentations or public activities via any BetterInvesting programs, events and/or educational sessions in which they participate. Any violation is strictly prohibited and should be reported to the CEO or Volunteer Relations.



# Agenda

OLCEC – How does it serve you Where do I begin?

Where can I find resources?

The SSG: What does it do? What information can it provide?

What are some of the Other resources?

Closing



### OLCEC



#### Chris McCarron contact@online.betterinvesting.net



### We Aim to Please

- > OLC EC needs your help to channel its energy!
  - What investment questions or challenges would you like addressed? Put them in the question box!
  - What one piece of knowledge are you or your club missing that would really make your life easier? Put it in the ? box!
- Email your questions to us! <u>Contact@online.betterinvesting.net</u>



### New Investor Track – Where to Start?

- I'm a new investor, where do I begin?
  - How about this: <u>Understanding the jargon</u>
- What is BetterInvesting and what can it do for you?
   This <u>video</u> may help!
- What's the BetterInvesting philosophy that you keep hearing about?
  - > It is explained <u>here</u>.



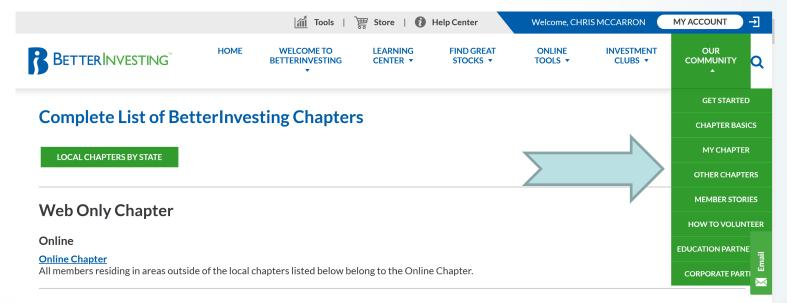
#### New to BI – Where to Start?

- You may want a <u>course</u> to help you understand BI's online stock selection guide.
- Want to join or start an investment club?
- Do you have a new treasurer?
- There are also a <u>wealth of resources</u> for more experienced investors.
- Lesser-known resources like <u>chapter recordings</u>, Chapter FaceBook pages, <u>BI Youtube & BI Wiki</u>



#### **Chapter Resources**

#### > How to access chapter resources?



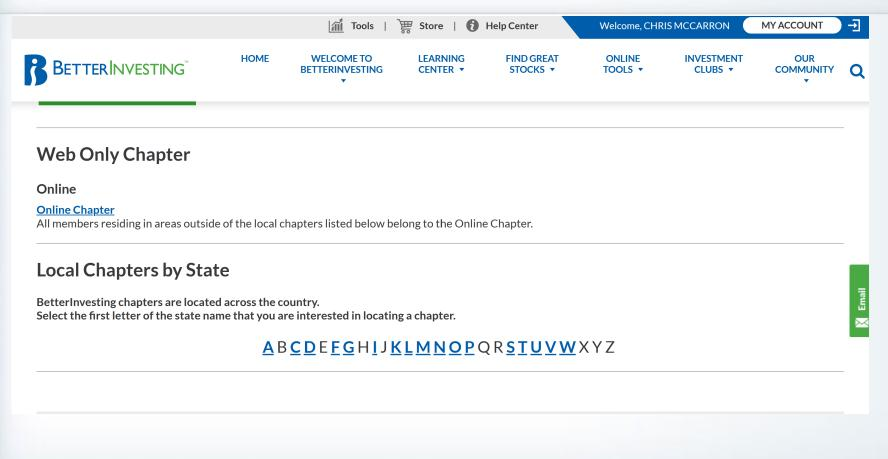
#### Local Chapters by State

BetterInvesting chapters are located across the country. Select the first letter of the state name that you are interested in locating a chapter.

ARCDFEGHIIKI MNOPORSTIIVWXY7



### From Other Clubs...






# **Chapter Suggestions**

- OnLine Chapter
- California- Silicon Valley
- Florida North Florida
- > Oklahoma, Kentucky & Indiana OKI Tri-state
- > Pennsylvania Pittsburgh
- South Carolina Chapter
- > Texas West Texas
- > Washington Puget Sound

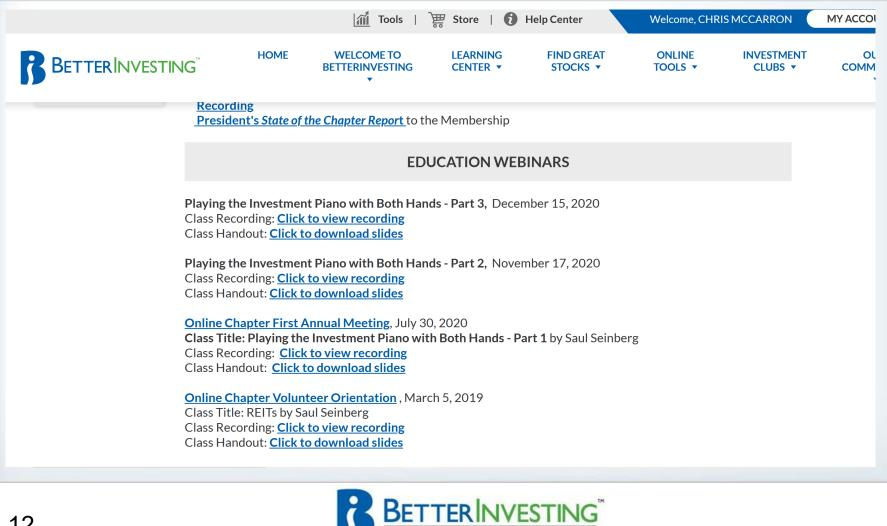


#### **Choose News & Articles**



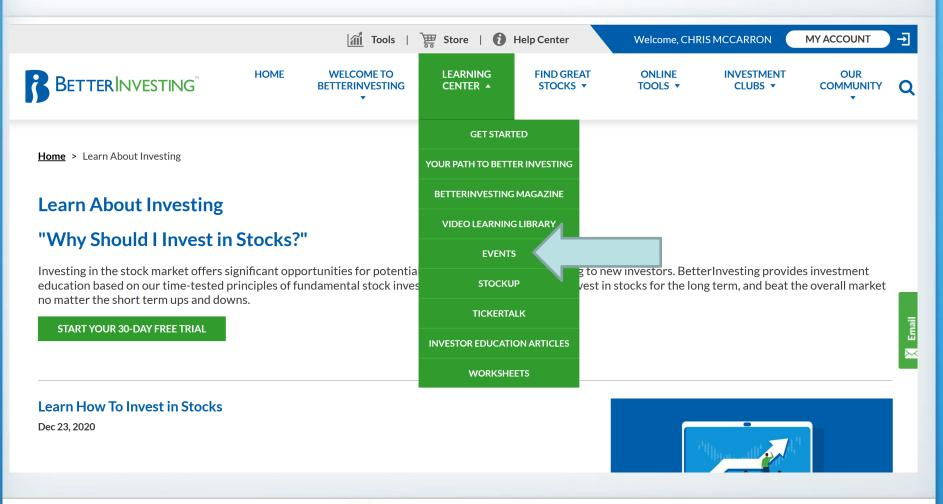


### What You Will Find



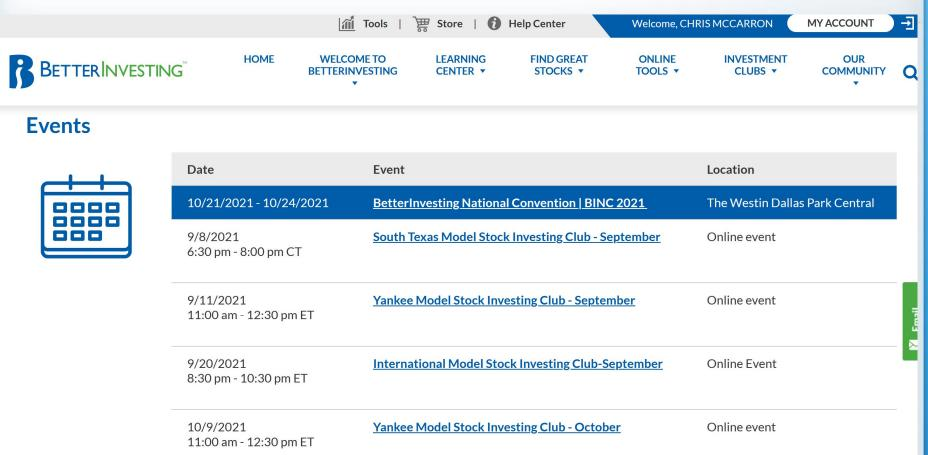
**Online** Chapter

# And Another Thing...





### **Party with the Neighbors**






# **Chapters with Facebook Pages**

- OnLine
- South Florida
- > Georgia
- Inland Empire
- Puget Sound
- North Texas
- > New Jersey
- Portland



#### Resources



#### Sriram Madabhushi contact@online.betterinvesting.net



# Where Can I Find Resources?

- > Investment education resources are everywhere:
  - > BI website, conferences, chapter meetings
  - > Online, webinars, talks and presentations
  - In your club, chapter and satellites
  - Outside the BI
  - > As a BI member, first place to start is the website:
    - > First Cut
    - > StockUp
    - > TickerTalk
    - Guest Speaker Series



#### **Primary Resources**



# **More BetterInvesting Resources**

- BI Magazine search and find historical information and articles; find gems and revisit ageless articles of importance
- Investor Education Articles: contain a ton of information and are a great research source
- Worksheets check list, SSG and report, stock comparison guide, quality worksheet, SSG guidelines for beginners, PERT-A, -B, research
- > Volunteer resources chapters

**Secondary Resources** 



# How to Put the Resources to Use?

- Your Path to Better Investing: Why Invest? How? Online Tools, SSG
- Video Learning Library: Intro to SSG; Adding Judgement; Buy the Best: Special programs. Skill-level. Searchable and sortable.
- Presentations and Training Sessions: Use them to present to your club, new members, or to periodically revisit to better your skills





# **Better Investing Videos and Magazine**

> Online Demo



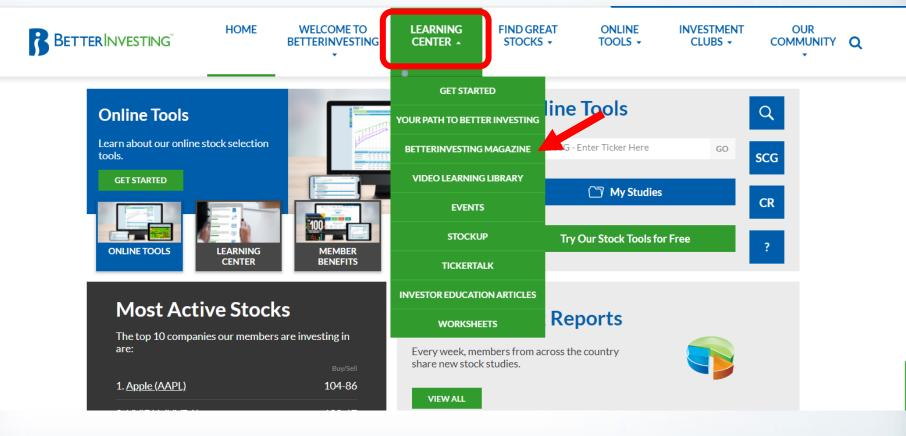
# Search and Sort by:

Program Clear		Topics Clear
Intro to the SSG		Company Research
Adding Judgment	Video Learning Library	and Data
Buy the Best	The complete library of BetterInvesting's video-based content. Use the filters to narrow down the list.	Education Resources
Special Programs		Industry Studies
StockUp	Reflections of a Lifelong Better Investor           Class Title:         Reflections of a Lifelong Better Investor	Investing Basics
TickerTalk	Program Title: StockUp Release Date 8/26/2021 Length: 117:39	Investment Club
Online Tools	Cy Lynch shares insights into how he applies Better Investing's principles and stock selection	Online Tools
Investment Clubs	methodology to successfully manage his own stock portfolio.	Personal Finance
Membership	TickerTalk July 2021	Portfolio
Guest Speaker Series	Class Title: TickerTalk Uuly 2021 Program Title: TickerTalk Release Date 7/21/2021 Length: 111148	SSG - Basics
Access Level Clear	Length: 1:11:48 Topics include: Improve Your Investing Skills; Adjusting Your SSG for Unusual Situations; Getting Started with the Online Portfolio Tools: Five in Five (stock ideas)	SSG - Company Quality
All Members		SSG - Forecasts
Core & Plus Members	TickerTalk June 2021	SSG - Special
Plus Members Only	Class Title: TickerTalk June 2021 Program Title: TickerTalk June 2021 Release Date 6/24/2021	Companies
Skill Level Clear	Length: 1:07:50	SSG - Valuation
	Topics include: First Cut Stock Reports Overview; Tips to Write a First Cut; Core vs. Non-Core Invesments; Five in Five (stock ideas)	Stock Ideas
Intermediate		Membership
Experienced		Additional Topics
		Backup
	<b>BETTERINVESTING</b>	Бискир

Online Chapter

21

# **Resources to Help You**





**Backup** 

# **Better Investing Magazine**





Backup

# Stock Selection Guide: Education and Information



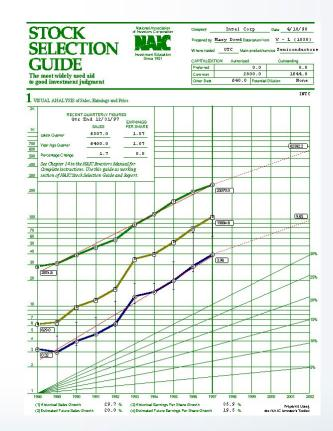
#### Dan Perlman president@online.betterinvesting.net



#### **Stock Selection Guide**

#### > Three Versions

- Core SSG
- > SSG Plus
- > Toolkit
- Key Functions
  - Stock Analysis
  - Stock Comparison Guide
  - PERT: Portfolio Analysis





#### **The Heat Map**

#### BetterInvesting Ticker Heat Map

X

The heat map is intended to be a resource for looking for stock ideas. The heat map shows the top 100 tickers that our members have created studies for in the past 90 days. The size of the boxes indicates the number of times a study has been created for a ticker relative to the other tickers. The larger the box as compared to the other boxes, the more studies that have been created. The color of the box indicates general favorability sentiment of the company. The color ranges from green to yellow to red. The more green the box, the more positive the favorability and the more reditive to the other tickers. Note that the colors should not be used as buy/hold/sell indicators.



Click on a ticker to create a study.



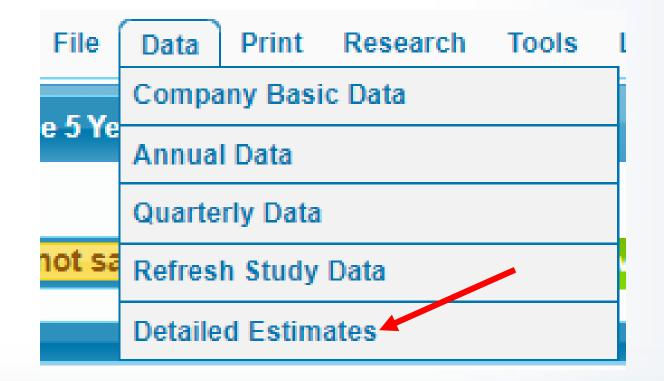
#### **SSG Core and Plus**

- Provide Information about each company
  - Company Description
  - > Past sales growth
  - Past EPS growth
  - > Price per share
  - > Analysts' estimates





#### **Data Resources**





#### **Sales and EPS Estimates**

Z

#### Detailed Estimates

Update Deta	ailed Estimates						
Fiscal Year	Sales Estimate (\$M)	Num of Sales Est	EPS Estimate (\$)	Num of EPS Est	Source	St	Lock
2021	283,244.4	6	17.78	6	Morningstar ACE	D	
2022	306,369.8	6	20.34	6	Morningstar ACE	D	
2023	327,275.3	2	23.12	2	Morningstar ACE	D	
2024					Select V		
2025					Select V		
	2 Year Sales Avg Est (%)	Num of Sales Est	Long-Term EPS Avg Est (%)	Num of EPS Est	Source	St	Lock
	9.5	6	12.6	2	Morningstar ACE	D	

Update Study

Status (St): 'D' = Default Data 'U' = User Modified Data

If the Lock checkbox is checked, then data in the row is not updated when the data is refreshed.



#### **Research Information**

	File	Data	Print	Research	Tools	Logout			
	BetterInv	esting		Þ					
ter	Company	y Websi							
	Analyst I	Estimate							
tu	Company	y Summ	Quick Navigation						
	Filings a	nd Tran	scripts	Þ		_			
	Financia	Statem	ents	Þ	s not met any of				
	Key Stati	istics	ave studied so / and begin the						
	Price Ch	arts	y and begin the						
					-				



#### **Member Sentiment**

File	Data	Print	Research	Tools	Logout				
BetterInv	esting		Þ	Company Research					
Company	/ Websi	te		BI Maga					
Analyst E	Estimate	es	Þ	Member Sentiment					
Company	/ Summ	aries	Þ	Search BI Website for Ticker					
Filings a	nd Tran	scripts	•						
Financial	Statem	ients	Þ.	s not met	any of 🔺				
Key Stati	stics		Þ						
Price Cha	arts		Þ	y and bey					
	BetterInv Company Analyst E Company Filings an Financial Key Stati	BetterInvesting Company Websi Analyst Estimate Company Summ Filings and Tran	Company Website Analyst Estimates Company Summaries Filings and Transcripts Financial Statements Key Statistics	BetterInvestingCompany WebsiteAnalyst EstimatesCompany SummariesFilings and TranscriptsFinancial StatementsKey Statistics	BetterInvestingCompanyCompany WebsiteBI MagaAnalyst EstimatesMemberCompany SummariesSearch BFilings and TranscriptsFinancial StatementsFinancial Statementss not met ave stud ave stud and beg	BetterInvesting       Company Research         Company Website       BI Magazine         Analyst Estimates       Member Sentiment         Company Summaries       Search BI Website for T         Filings and Transcripts       Financial Statements         Financial Statements       s not met any of ave studied so and begin the			



#### **Member Sentiment Data**

#### BetterInvesting Member Sentiment

Memb	Member Judgment Forecasts from Recent Studies (Total Completed Studies = 379 in past 90 days)											
Sel 🗖	Last Update	Sales (%)	EPS (%)	High PE	High EPS	High Price	Low PE	Low EPS	Low Price	Payout (%)	Pot. Return	
	08/10/21	6.6	10.4	22.00	24.83	546.25	14.00	15.14	212.00	29.4	7	*
	08/10/21	8.5	10	22.00	24.38	536.43	14.50	16.03	250.00	29.4	6.8	
	08/10/21	8.6	8.3	26.00	22.56	586.46	16.00	10.72	226.00	26.9	8.4	
	08/10/21	9.5	12.6	22.40	27.40	613.85	15.40	14.29	260.00	28.8	9.4	
	08/10/21	7.5	10.4	22.40	25.15	563.40	14.50	15.14	219.50	29	7.8	
	08/10/21	6	10.9	17.70	28.32	501.19	14.00	18.47	213.00	28.2	5.7	
	08/10/21	8	10	22.00	24.38	536.43	15.00	15.14	227.10	29.4	<mark>6.8</mark>	
	08/10/21	9	13	26.00	29.53	767.89	18.00	14.33	255.00	28	14.4	
	08/10/21	9.3	12.8	22.40	32.12	719.55	15.40	14.29	240.00	28.8	13.1	
	08/10/21	8.3	12.1	21.00	26.80	562.82	14.90	12.19	208.50	28.8	7.9	





#### Phil Sudore contact@online.betterinvesting.net



#### Brokerages

Ameritrade invest.ameritrade.com



Etrade

us.etrade.com

Fidelity www.fidelity.com



M RNINGSTAR

ETRADE

#### **Investment research**

 Value Line valueline.com investment survey – large cap expanded survey – small/mid cap



Morningstar morningstar.com mutual fund, stock research



I CLUB central iclub.com



- BetterInvesting's wholly-owned for profit organization
- Toolkit Application
  - Stock selection
  - Portfolio Management
  - Data Feed
- Monthly Newsletter Stock Ideas with Judgements (subscription)
  - Investor advisory service for Large Cap Stocks
  - Small Cap Informer for Mid Cap/Small Cap Stocks
- > myICLUB.com treasurer accounting for clubs



#### Stockcharts stockcharts.com



- Free option
- Daily / weekly charts
- Charts technical analysis momentum indicators
- Relative Strength Index (RSI)
- Moving Average Convergence Divergence (MACD)
- Three fee levels
- Ability to add technical indicators, overlays, saved charts,
- RT data, direct trading, larger charts

basic / 'casual' extra / 'most popular' pro / 'full-power'



> Finviz

finviz.com



- > Free
- > Charting
- News
- > Custom Stock Screener with optionality for:
  - > Descriptive
  - Fundamental
  - Fechnical
  - > Crypto Charts
  - Back Tests (Subscription)



- Manifest Investing
- Free Trial
- Dashboards
- Stock Screenings
- Quality Indicator
- > Webcasts
  - Expected return
  - Bull session





- Monthly investing Round Table Sessions
  - > Free
  - > Portfolio Management
  - > Screening Techniques
  - Stock presentations with analysis by experienced investors

A Manifest Investing

- Participate in stock vote
- > Time for questions
- > Registration: manifestinvesting.com/events



#### **Questions?**

#### contact@online.betterinvesting.net





## Conclusion

- Download the handouts
- > OLC EC needs your help to serve you better:
  - Let us know in which areas you want us to provide a more indepth information.
  - > Answer the survey
  - > Email us: <u>contact@online.betterinvesting.net</u>
- > Thank you for attending!

